


HCM125 TECHNICAL DATA SHEET

Genset Model	HCM125	
Standby power (50HZ)	100kW/125kVA	
Prime power (50HZ)	90kW/112kVA	
Standard configuration		

General description:

- Engine (Cummins 6BTA5.9-G2)
- Ambient temperature 50°C radiator, belt-driven cooling fan, with fan safety guard
- 24VDC charger
- Alternator: single bearing,IP23, H
- Damper
- Dry type Air filter, fuel filter&oil filter
- Standard control panel
- 2×12VDC start batteries and connecting wires
- Exhaust elbow pipe, flexible pipe, conical pipe, muffler
- Documents



Genset Power						
Voltage	Frequency	Phase	Power	Prime	Standby	Prime
(V)	(Hz)	riuse	factor	Ampere (A)	(kW/kVA)	(kW/kVA)
400/230	50	3	0.8	180	100kW/125kVA	90kW/112kVA
380/220	50	3	0.8	189	100kW/125kVA	90kW/112kVA

RATING DEFINITION AS PER ISO8528

Prime Power (PRP): Output available with varying load for an unlimited time. Average power output is 70% of the prime power rating. Typical peak demand is 100% of prime rated kWe with 10% overload capability for emergency use for a maximum of 1 hour in 12.

Standby Power Rating (ESP): Output available with varying load during a normal power supply failure. Average power output is 80% of the standby power rating. Typical annual operating time less than 500hours. No overload is available.

The relationship between engine power and altitude: above 1500 meters above sea level, the power decreases by 4% for every 300 meters above sea level

Warranty

The products provided by HONNY Company are all brand-new products, and each unit has undergone strict factory inspection.

All products of HONNY Company provide warranty service. The warranty period is 12 months after delivery or 1000 hours of operation in total, whichever expires first.

All services and accessories of HONNYPOWER products can be obtained from HONNYPOWER wholly-owned branches or distributors within the validity period of HONNY authorization.

Engine data		
Engine data		
Manufacturer/Model Cummins /6BTA5.9-G2		



Air intake system	Turbocharged, Water/Air Cooling		
Fuel system	PB type fuel pump		
Cylinder/Alignment	6 in line		
Displacement Litre	5.9 L		
Bore x stroke mm	102×120 (mm)		
Compression ratio	17.3:1		
Rated Engine speed RPM	1500		
Max. Standby power at rated speed	116kW/155HP		
Governor type	Electronic		
Exha	ust system		
Exhaust gas flow	20m³/min		
Exhaust temperature	570°C		
Maximum allowable exhaust back pressure kPa	10kPa		
Air intake system			
Max intake restriction	6.1kPa		
Combustion air flow	7.1 m³/min		
Air flow required for radiator	190 m³ /min		
Fuel c	onsumption		
100% common power (L/h)	25.8		
75% common power (L/h)	19.4		
50% common power (L/h)	13.5		
25% common power (L/h)	N/A		
Fuel con	sumption rate		
100% common power g/kW.h	211		
75% common power g/kW.h	212		
50% common power g/kW.h	219		
25% common power g/kW.h	N/A		
Oil system			
Total oil capacity	16.3L		
Oil consumption	≤4g/kwh		
Oil sump capacity	12.3~14.2L		
Cool	ing system		
Engine Coolant Capacity L	29		
Maximum water temperature°C	104		
· ·			

Alternator data			
Alternator data			
Manufacturer/Model	Leroysomer/TAL-A44-E/100kW		
Phase	3		
Voltage	400 V		
Number of Wires	Three-phase four-wire, Y-wound		
Number of bearings	1		
Power factor	0.8		
Protection	IP23		



Altitude requirements	≤1000m
Excitation method	brushless self-excitation
Insulation class/temperature rise class	Н/Н
Telephone Influence Factor TIF	<50
Telephone Harmonic Factor THF	<2%
Steady State Voltage Regulation	≤±1%
Alternator capacity	113kVA
Alternator efficiency	98.5%
Genset data	
Voltage setting range	≥±5%
Steady State Voltage Regulation	≤±1%
Transient voltage deviation (100% sudden drop power)	≤+25%
Transient voltage deviation (50% sudden power)	≤-20%
Voltage stabilization time (100% sudden drop of	≤6\$
power)	
Voltage stabilization time (50% sudden power)	≤6S
Frequency adjustment range	≥±5% adjustable
frequency volatility	≤±0.25%
Transient frequency deviation (100% sudden drop in	≤+12%
power)	= 1 12/0
Transient frequency deviation (50% sudden power)	≤-10%
Frequency recovery time (100% sudden drop in power)	≤5\$
Frequency recovery time (50% surge power)	≤5\$

HONNY GENSET QUALITY STANDARD

HONNY diesel generator sets are designed, produced and tested in strict accordance with the standards. They can be used in various environments and meet the following relevant standards:

GB755、BS5000、VDEO530, NEMANG1-22、IED34-1、CSA22.2、AS1359

Document			
Original document from Engine	Generator Set Maintenance Record Manual		
Original document from Alternator	Generator Set Installation and Operation Manual		
Original document from Control panel	Generator set installation and commissioning		
	acceptance list		
Generator set original test report	Certificate of origin of the generator set		

Optional accessories

Engine	Alternator	Electric elements
Water jacket heater	Anti-condensation heater	Remote control system
Oil preheater	Permanent magnet excitation	Control Panel with triple remote
	system (PMG)	functions
Battery charger	Voltage droop (parallel use)	ATS
Air starter motor	Other temperature rise classes	Synchronized or parallel panel
Heavy Duty Air Filter for Desert	RTD temperature sensor, 2 per	Anti-condensation heater
	phase	

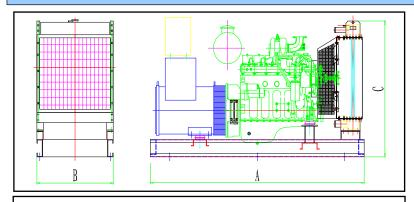


DIESEL GENERATOR SET www.honnypower.com

Heavy Duty Secondary Muffler		Voltage 3.3kV/6.3kV/10.5kV/11kV
Fuel system	Others	Cooling system
base fuel tank&Daily fuel tank	Waterproof type	External Cooling Towers
Water separator	Silent/Soundproof /container type	Remote Radiator
Automatic oil supply system	Trailer type	Heat exchanger
Buried fuel tank	Emergency Power Supply Vehicle	Marine cooling system

Some options may not be suitable for the whole series of generator sets, please consult HONNY application engineering department or the person in charge of this project of HONNY.

Measurement and Weight



Open type

Overall: L×W×H

Overall: 2200×900×1700mm

Weight: 1320kg

Silent type

Overall size: L×W×H

Overall size: 3250×1170×1800mm

Weight: 2100kg







DSE**7310/20**

AUTO START & AUTO MAINS FAILURE CONTROL MODULES

FEATURES



The DSE7310 is an Auto Start Control Module and the DSE7320 is an Auto Mains (Utility) Failure Control Module suitable for a wide variety of single, diesel or gas, gen-set applications.

Monitoring an extensive number of engine parameters, the modules will display warnings, shutdown and engine status information on the back-lit LCD screen, illuminated LEDs, remote PC and via SMS text alerts (with external modem).

The DSE7320 will also monitor the mains (utility) supply. The modules include USB, RS232 and RS485 ports as well as dedicated DSENet® terminals for system expansion.

Both modules are compatible with electronic (CAN) and non-electronic (magnetic pick-up/alternator sensing) engines and offer an extensive number of flexible inputs, outputs and extensive engine protections so the system can be easily adapted to meet the most demanding industry requirements.

The extensive list of features includes enhanced event and performance monitoring, remote communications and dual mutual standby (DSE7310 only) to reduce engine wear.

The modules can be easily configured using the DSE Configuration Suite PC software. Selected front panel editing is also available.

ENVIRONMENTAL TESTING STANDARDS

ELECTRO-MAGNETIC COMPATIBILITY

BS EN 61000-6-2 EMC Generic Immunity Standard for the Industrial Environment BS EN 61000-6-4 EMC Generic Emission Standard for the Industrial Environment

ELECTRICAL SAFETY

Safety of Information Technology Equipment, including Electrical Business Equipment

TEMPERATURE

BS EN 60068-2-1 Ab/Ae Cold Test -30 °C BS EN 60068-2-2 Bb/Be Dry Heat +70 °C

VIBRATION BS EN 60068-2-6 Ten sweeps in each of three 5 Hz to 8 Hz @ +/-7.5 mm, 8 Hz to 500 Hz @ 2 gn

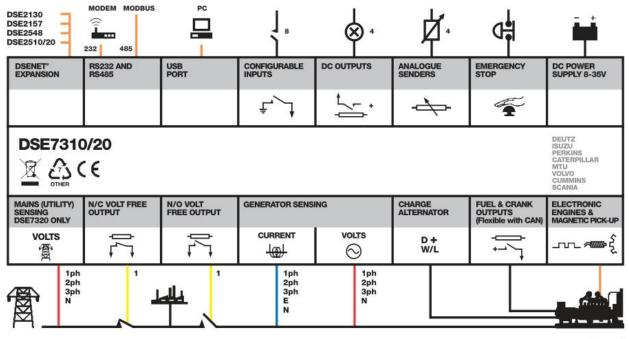
HUMIDITY

BS EN 60068-2-30 Db Damp Heat Cyclic 20/55 °C @ 95% RH 48 Hours BS EN 60068-2-78 Cab Damp Heat Static 40 °C @ 93% RH 48 Hours

SHOCK BS EN 60068-2-27 Three shocks in each of three major axes 15 gn in 11 mS

DEGREES OF PROTECTION PROVIDED BY ENCLOSURES BS EN 60529 IP65 - Front of module when installed into the

COMPREHENSIVE FEATURE LIST TO SUIT A WIDE VARIETY OF GEN-SET APPLICATIONS





















DSE**7310/20**

AUTO START & AUTO MAINS FAILURE CONTROL MODULES

FEATURES



DSE**7310**



KEY FEATURES

- 4-Line back-lit LCD text display
- Five key menu navigation
- · Front panel editing with PIN protection

DSF**7320**



- kW overload protection
- Reverse power protection
- Power monitoring (kW h, kV Ar, kV A h, kV Ar h)
- Load switching (load shedding
- DSENet® expansion compatible
- Integral PLC editor

KEY BENEFITS

. 132 x 64 pixel ratio display for

SPECIFICATION

CONTINUOUS VOLTAGE RATING

CRANKING DROPOUTS

Able to survive 0 V for 50 mS, providing supply was at least 10 V before dropout and supply recovers to 5 V. This is achieved without the need for internal batteries. LEDs and backlight will not be maintained during cranking.

MAXIMUM OPERATING CURRENT

MAXIMUM STANDBY CURRENT 160 mA at 12 V. 80 mA at 24 V

CHARGE FAIL/EXCITATION RANGE 0 V to 35 V

S (UTILITY) DSE7320 ONLY **VOLTAGE RANGE**

15 V - 333 V AC (L-N)

FREQUENCY RANGE

OUTPUT A (FUEL) 15 A DC at supply v

OUTPUT B (START)

OUTPUTS C & D

AUXILIARY OUTPUTS E,F,G,H

- · LED and LCD alarm indication
- Customisable status screens
- Power save mode
- · Support for up to three remote display units
- 9 configurable inputs
- 8 configurable outputs
- Flexible sender inputs
- Configurable timers and alarms
- 3 configurable maintenance alarms
- Multiple date and time scheduler
- Configurable event log (250)
- Control logic facilities
- Easy access diagnostic page
- CAN and Magnetic Pick-up/Alt. sensing
- Fuel usage monitor and low fuel alarms
- Charge alternator failure alarm
- · Manual speed control (on compatible CAN engines)
- Manual fuel pump control
- Engine exerciser
- "Protections disabled" feature

- and dummy load outputs)
- Automatic load transfer (DSE7320)
- Unbalanced load protection Independent Earth Fault trip
- True dual mutual standby with load balancing timer (DSE7310
- USB connectivity
- Backed up real time clock
- Fully configurable via DSE Configuration Suite PC software
- Configurable display languages
- Remote SCADA monitoring via DSE Configuration Suite PC software
- User selectable RS232 and **BS485** communications
- Configurable Gencomm pages
- Advanced SMS messaging (additional external modem required)
- Start & stop capability via SMS messaging
- Additional display screens to help with modem diagnostics

- clarity
- Real-time clock provides accurate event logging
- Multiple date and time scheduler
- Set maintenance periods can be configured to maintain optimum engine performance
- Ethernet communications (via DSE860/865 modules), provides advanced remote monitoring at low cost
- Modules can be integrated into building management systems
- Increased input and output expansion capability via DSENet®
- Licence-free PC software
- IP65 rating (with supplied gasket) offers increased resistance to water ingress
- PLC editor allows user configurable functions to meet specific application requirements

2 A DC at supply voltage

VOLTAGE RANGE

15 V - 333 V AC (L-N)

FREQUENCY RANGE 3.5 Hz to 75 Hz

MAGNETIC PICK UP

VOLTAGE RANGE +/- 0.5 V to 70 V

FREQUENCY RANGE

10,000 Hz (max)

OVERALL

240 mm x 181 mm x 42 mm 9.4" x 7.1" x 1.6"

PANEL CUT-OUT

220 mm x 160 mm 8.7" x 6.3"

MAXIMUM PANEL THICKNESS